




RESCUE PROCEDURE

Rig the Jason's Cradle – attach the cradle's swivel clips to vessel's fixing points.




LEFT HAND RED / RIGHT HAND GREEN


The unit must be deployed as per Fig 1 to create the Jason's Cradle "J" formation. The semi rigid cradle protects the casualty whilst they are lifted to safety.



Lower the Jason's Cradle into the water and manoeuvre the casualty into the unit with their shoulders at the edge of the apparatus.









The unit can now be raised either manually or with a block and tackle. Raise the casualty steadily upwards until they reach the deck or bulwark level.

Now that the casualty is out of danger they can be taken to a position of safety where first aid can be administered.

CALL US ON +44 (0)1202 874365
EMAIL US AT INFO@JASONSCRADLE.CO.UK
OR VISIT WWW.JASONSCRADLE.CO.UK

